**Ajit Kurup** 

The 11th International Workshop on Tau Lepton Physics

Imperial College London

13<sup>th</sup> September 2010





#### Introduction

- Brief introduction to the aims of COMET Experiment.
- Experimental overview.
- R&D projects.
- Summary and future plans.



#### **COMET Collaboration**





#### Why Charged Lepton Flavour Violation?

- We know the SM is at best incomplete.
  - Does not include gravity.
  - Certain predictions diverge with increasing energy.
- Neutrinos in the SM are massless but observation of neutrino oscillations is direct

evidence that neutrinos have mass.

- First observation from Super Kamiokande.
- → Possibility of Charged Lepton Flavour Violation.



- ~10<sup>11</sup> μ/sec compared to ~10<sup>10</sup> τ/yr.
- Some muon processes that could be studied

$$-\mu \rightarrow e^{-}\gamma$$


$$-\mu^- \rightarrow e^- e^+ e^-$$

$$-\mu^{-}(A,Z) \rightarrow e^{-}(A,Z).$$

• Single particle final state can make best use of high intensity muon beams.

neutrino

electron



1s state in a muonic atom

nuclear muon capture

 $\mu^- + (A, Z) \rightarrow \nu_u + (A, Z - 1)$ 

#### **Muon to Electron Conversion**

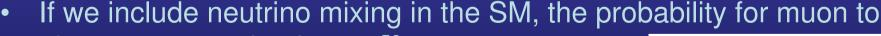
Neutrino-less conversion of a muon into an electron in the presence of a

nucleus.

- Look at muonic atoms.
  - muon decay  $\mu^{\text{-}} \rightarrow e^{\text{-}} \overline{\nu}_e \nu_{\mu}$
  - nuclear capture  $\mu^{\text{-}}(A,Z) \rightarrow \nu_{\mu}(A,Z-1)$

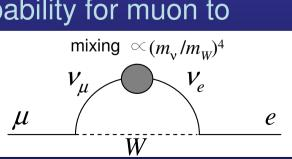
SM processes


- Muon to electron conversion μ⁻ (A,Z) → e⁻ (A,Z)
  - Electron energy depends on Z (for AI,  $E_e = 105 \text{ MeV}$ )
  - Nucleus coherently recoils off outgoing electron, no breakup.



electron conversion is <10<sup>-52</sup>

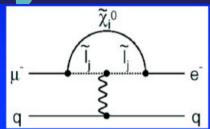
Sensitive to physics beyond the SM.






#### Sensitivity to Different Mechanisms

Supersymmetry
Predictions at 10<sup>-15</sup>



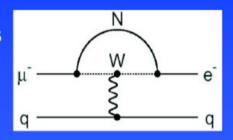


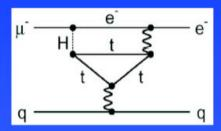
Compositeness

 $\Lambda_c = 3000 \text{ TeV}$ 

**Heavy Neutrinos** 

$$|U^*_{\mu N} U_{eN}|^2 = 8 \times 10^{-13}$$





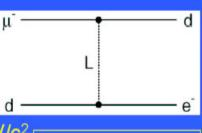
Second Higgs doublet

$$g_{Hue} = 10^{-4} \text{ x } g_{Huu}$$

Leptoquarks



3000  $(\lambda_{\mu d} \lambda_{ed})^{1/2}$  TeV/c



After W. Marciano

Heavy Z', Anomalous Z coupling

$$M_{Z'} = 3000 \text{ TeV/c}^2$$

$$B(Z \to \mu e) < 10^{-17}$$

W. Molzon, UC Irvine

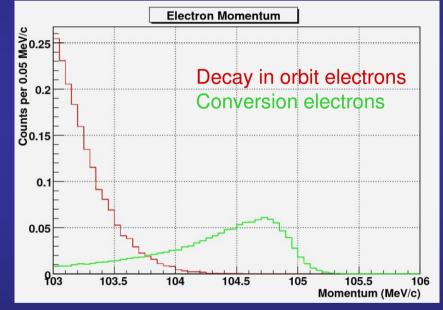
The MECO Experiment to Search for Coherent Conversion of Muons to Electrons

September 27, 2002



#### **Measuring Muon to Electron Conversion**

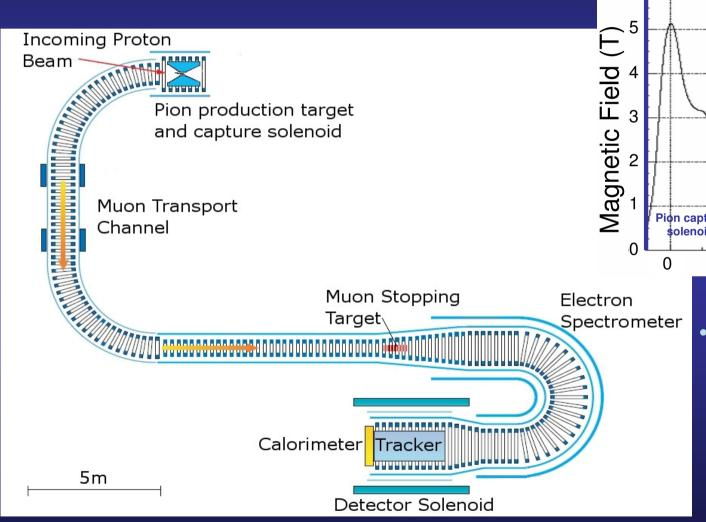
- Current best limit is < 7x10<sup>-13</sup> by SINDRUM II using a gold target.
- Stop muons in a thin aluminium foil
  - − The Bohr radius is ~20fm and the nuclear charge radius 4fm, so the muon sees the nucleus.
- Signal is a monoenergetic electron
  - E = ~105 MeV =  $m_{\mu}$  BE (BE=0.5MeV for AI)
- Prompt beam related backgrounds.
  - Muon decay in flight.
    - If P>75MeV/c can yield signal like electron.
  - Radiative muon capture
    - $\mu$  (A,Z)  $\rightarrow$  (A,Z-1)  $\nu \gamma$ ,  $\gamma \rightarrow e+e-$
  - Radiative pion capture
    - $\pi$  (A,Z)  $\rightarrow$  (A,Z-1)  $\gamma$  ,  $\gamma \rightarrow e+e-$
- Muon decay in orbit.
  - Electron recoil off nucleus → endpoint is near 105MeV.
- Scattered electrons, cosmic rays and neutron induced backgrounds.

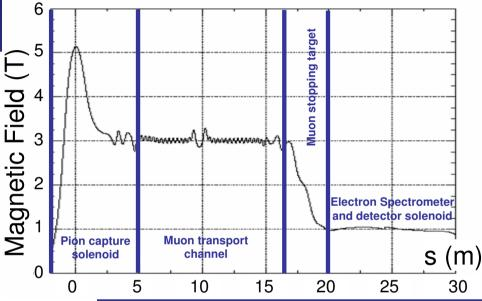


Relative signal and background spectra for a branching ratio of  $10^{-16}$  (including energy loss and tracker resolution). The statistics are 100 times more than the expected 3.8 signal events for  $2 \times 10^7$ s data taking.



#### **COMET Overview**





- Aim for factor **10,000** improvement on SINDRUM II.
  - i.e. single event sensitivity of <10-16.</li>



# **Signal Sensitivity**

The single event sensitivity is given by:

$$B(\mu^{-} + Al \rightarrow e^{-} + Al) \sim \frac{1}{N_{\mu} \cdot f_{CAP} \cdot A_{e}} = \frac{1}{2 \times 10^{18} \cdot 0.6 \cdot 0.04}$$
$$= 2.6 \times 10^{-17}$$
$$< 6 \times 10^{-17} \text{ (90\% C.L.)}$$

where  $N_{\rm \mu}$  is the number of stopped muons for a running time of  $2\times10^7{\rm s}, f_{CAP}$  is the fraction of muons captured and  $A_e$  is the detector acceptance.

 $N_{\mu}$  is given by:

$$N_{\mu} = N_{p} \cdot \mathcal{E}_{MTC} \cdot \mathcal{E}_{ST} = 8.5 \times 10^{20} \cdot 0.008 \cdot 0.3$$

where  $N_p$  is the total number of protons produced,  $\mathbf{E}_{MTC}$  is the muon transport efficiency and  $\mathbf{E}_{ST}$  is the stopping efficiency.



# **Challenges for COMET**

- Need for high intensity muon beam
  - → Many challenges from an accelerator physics perspective.
  - Intense proton beams.
  - Very cleanly pulsed proton beam (extinction <10<sup>-9</sup>).
    - AC Dipole or other technology.
  - Pion production.
    - Superconducting solenoid in high radiation environment.
  - Transportation and momentum selection of large emittance pion/muon beams.
- Detector systems.
  - Extinction measurement device.
  - 0.4% momentum resolution for ~105MeV/c electrons.
  - Fast, highly-segmented calorimeter.



## **COMET at J-PARC**

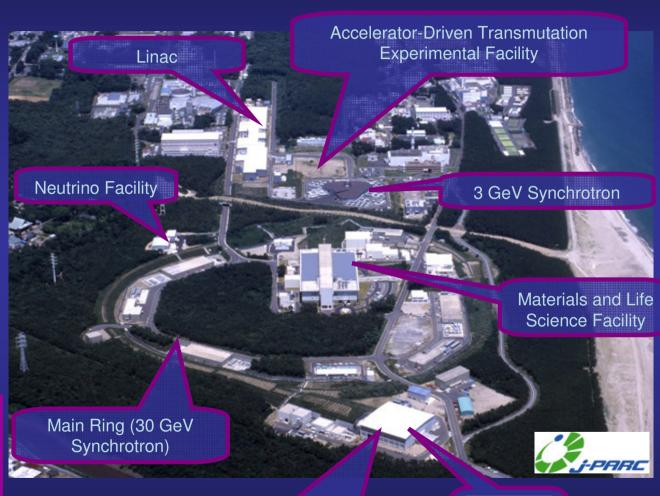
#### **Proton beam design parameters**

Beam Power	750 kW
Beam Energy	30 GeV
Average Current	25μΑ

#### **COMET** beam requirements

Beam Power	56 kW
Beam Energy	8 GeV
Average Current	7μΑ

- Slow-extracted proton beam.
- 8 GeV to suppress anti-proton production.



Hadron Experimental Facility





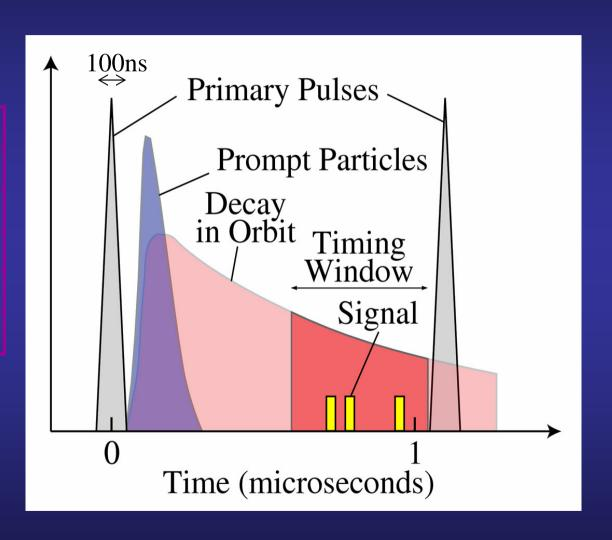
#### **Proton Beam for COMET**

 Muonic lifetime is dependent on target Z. For Al lifetime is 880ns.

#### **Bunch Structure**

Bunch Separation	1.3 μs
Bunch Length	100ns
Protons per Bunch	1.2x10 <sup>8</sup>
Bunches per Spill	5.3x10 <sup>5</sup>
Spill time	0.7s
Extinction	10 <sup>-9</sup>

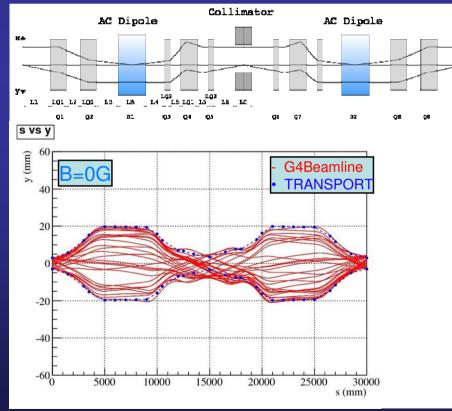
- Background rate needs to be low in order to achieve sensitivity of <10<sup>-16</sup>.
- Extinction is very important.
  - Without sufficient extinction, all processes in prompt background category could become a problem.

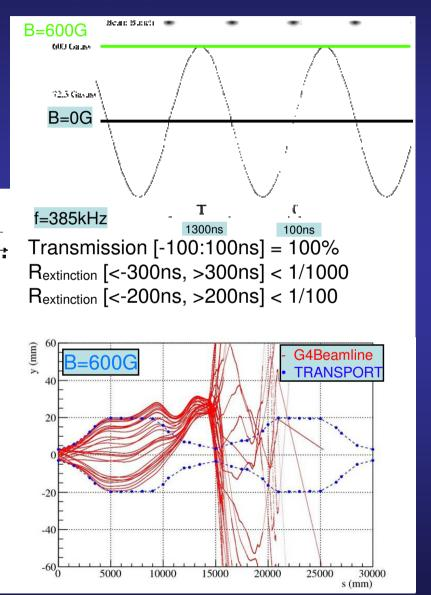




## **Proton Extinction**

- Intrinsic extinction from the J-PARC main ring is expected to be around 10<sup>-7</sup>.
  - Need additional extinction device to give additional factor 10<sup>-2</sup>.
- One possible solution is to use an AC dipole
  - Collaboration between COMET and Mu2e






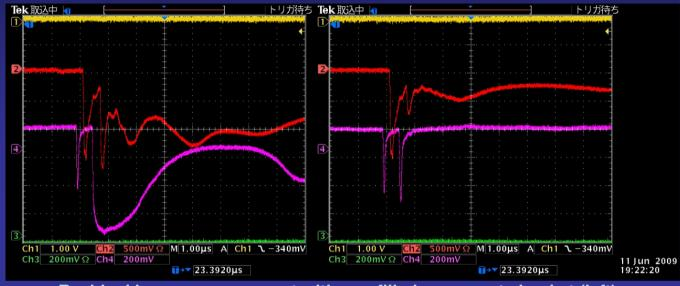


#### **Proton Extinction Measurement**

- Need to measure extinction level.
- Requires 10<sup>9</sup> dynamic range and timing resolution of ~10ns.
- R&D at JPARC main ring.
  - Scintillator hodoscope placed in main ring abort line.
- · Gating PMT development.
- Paper at IPAC'10.



New monitor with moving stage and gate valve.



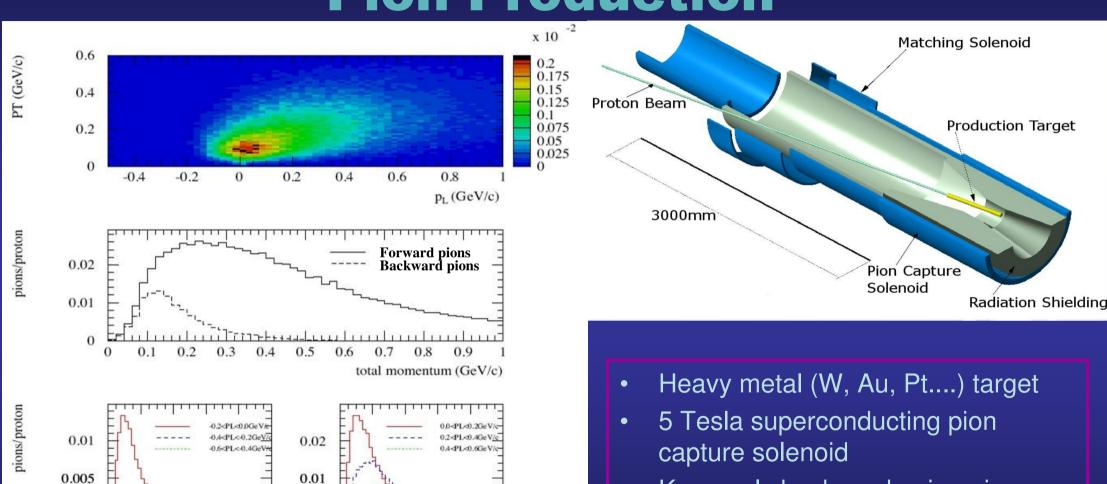
Residual beam measurement with one filled, one empty bucket (left) and both buckets empty (right).



Extinction monitor installed in the J-PARC main ring abort line



# Pion Production



- Keep only backward going pions.

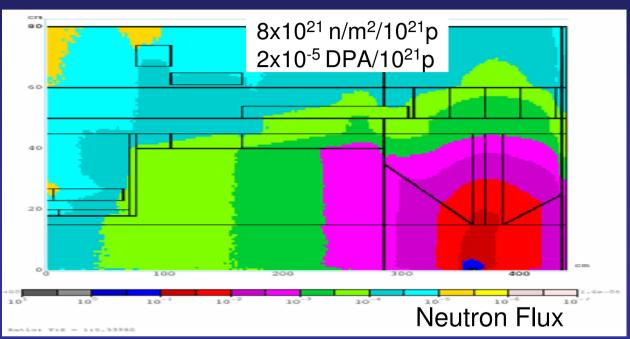
**Gold target simulations using MARS** 

Backward pions p<sub>T</sub> (GeV/c)


Forward pions p<sub>T</sub> (GeV/c)



# **Solenoid Design**



- Neutron Flux:
  - ~10<sup>22</sup> n/m<sup>2</sup> for 10<sup>21</sup>p
    - Same criteria as for ITER
  - ~2x10<sup>-5</sup> DPA for 10<sup>21</sup>p
    - Conductor degradation
- Inner bore of solenoid increased to 1300mm.



- Copper stabilised conductors are thick.
  - Refrigeration load over 1kW.
- Aluminium stabilised superconducting coil R&D.
  - Better radiation damage performance.
- Prototype being wound at Fermilab.
- Conductor manufactured by Hitachi

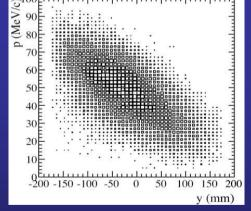


# **Muon Transport Channel**

- Requirements
  - Needs to be long enough so pion survival rate is low, <10<sup>-3</sup>.
  - High transport efficiency for muons with momentum around 40 MeV/c.
  - Eliminate muons with momentum > 75 MeV/c.
  - Select muons with negative charge.
  - Use toroidal magnetic field.
    - Particles drift in direction perpendicular to

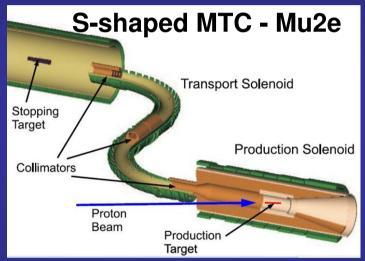
curvature.

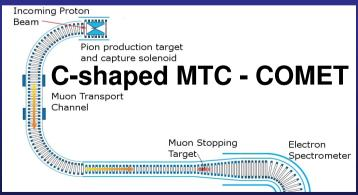
$$drift = \frac{1}{qB} \left(\frac{s}{R}\right) \frac{p_L^2 + \frac{1}{2} p_T^2}{p_L}$$



Vertical dispersion at the end of the muon transport channel

 Need compensating dipole field so central momentum muons have no net drift.



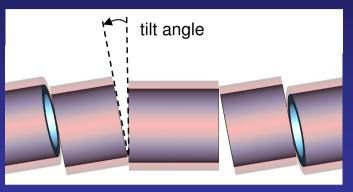




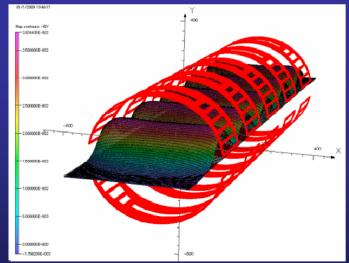
# **Muon Transport Magnet Designs**



Double Helix from Advanced Magnet Labs.
Additional dipole field windings on top of solenoid winding.
Windings can be formed on a bent substrate.



Tilted solenoid coils. Actual tilt angle is 1.43deg.

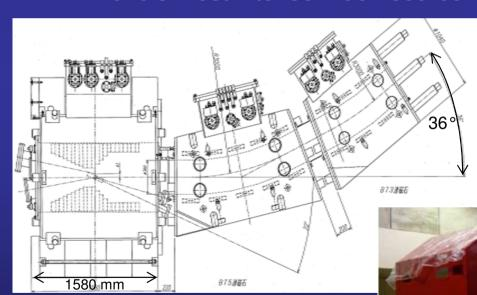


Additional cosine theta coils to give dipole field.

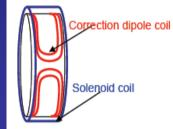


# **Magnet Prototype**

- Muon Science Innovative Commission (MUSIC) at Osaka University.
- Similar to pion capture section in COMET but at lower intensity and momentum.
- 400MeV,1μA protons → 10<sup>9</sup> μ/s
  - World's most intense muon source.



Magnet design done in collaboration with Toshiba



#### **Solenoid Coil**

Field on axis
Bore Diameter
Length

2 T

480mm

200mm

2010/3/31



#### **Dipole Coil**

Field on axis	0.04 T
Aperture	420mm
Length	200mm
No. of Layers	6

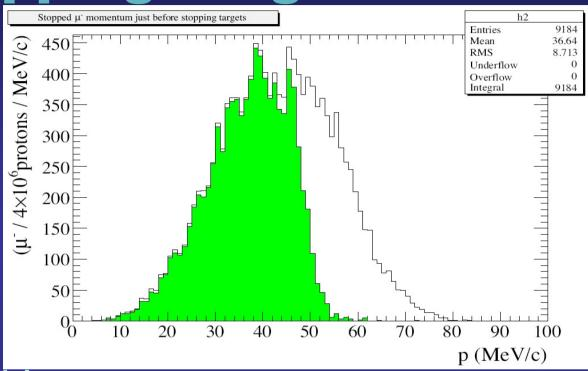


# **Muon Stopping Target**

10<sup>6</sup> muons arrive at stopping target per bunch.

#### **Properties of stopping target**

Material	aluminium	
Shape	flat disk	
Disk radius	100 mm	
Disk thickness	0.2 mm	
Number of disks	17	
Disk spacing	50 mm	

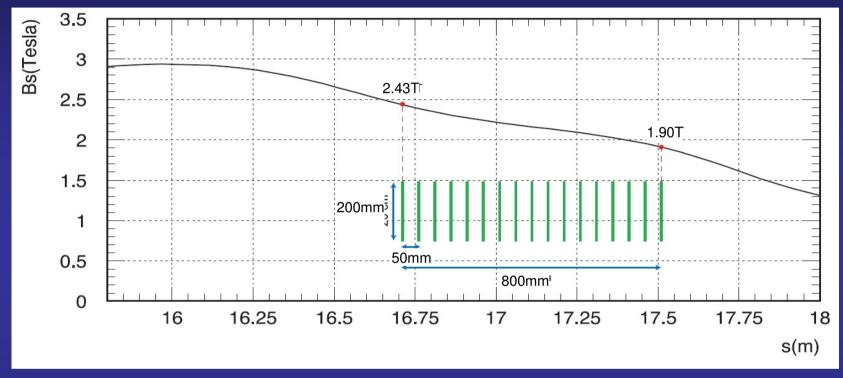


#### Comparison of different target materials

	aluminium	titanium	lead
Atomic number	13	22	82
Lifetime of muonic atoms(µs)	0.88	0.33	0.082
Relative µ⁻→e⁻ conversion branching ratio	1	1.7	1.15



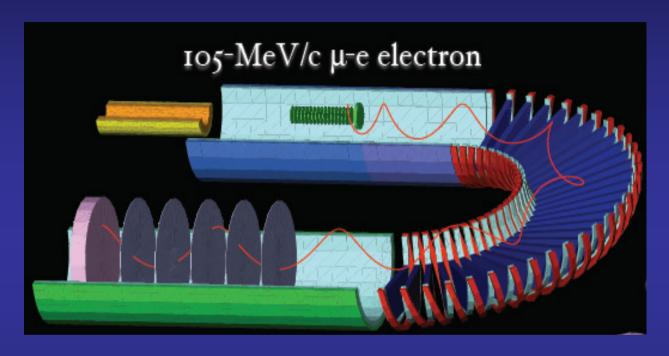
# **Muon Stopping Target Field**

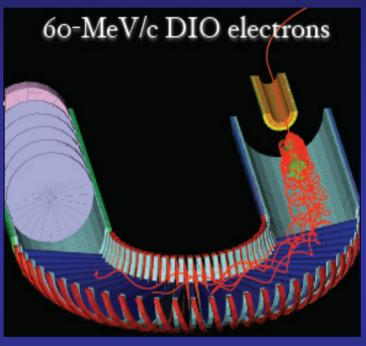


- Graded magnetic field from 3T to 1T
  - Reflect backward going conversion electrons.
  - Maximise acceptance for conversion electrons.
- Stopping efficiency of this design is 0.66
- Optimisation of geometry is one of the areas being studied in the UK.



# **Electron Spectrometer**



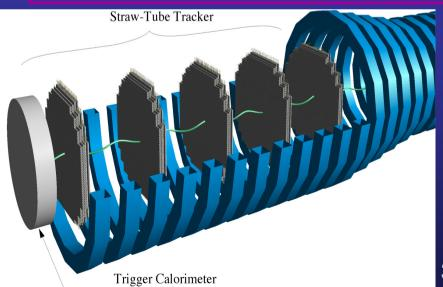


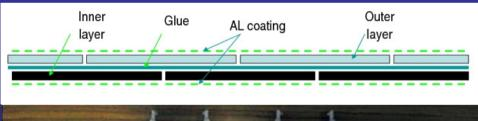
- One component that is not included in the Mu2e design.
- 1T solenoid with additional 0.17T dipole field.
- Vertical dispersion of toroidal field allows electrons with P<60MeV/c to be removed.
  - reduces rate in tracker to ~1kHz.



#### **Tracker**

- Requirements
  - operate in a 1T solenoid field.
  - operate in vacuum (to reduce multiple scattering of electrons).
  - 800kHz charged particle rate and 8MHz gamma rates
  - 0.4% momentum and 700μm spatial resolution.
- Current design utilises straw tube chambers
  - Straw tubes 5mm in diameter. Wall composed of two layers of 12μm thick metalized Kapton glued together.
- 5 planes 48cm apart with 2 views (x and y) per plane and 2 layers per view (rotated by 45° to each other).





Straw wall cross-section.

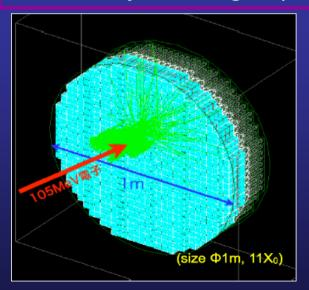



350mm long seamless straw tube prototype.



#### **Calorimeter**

- Measure energy, PID and give additional position information. Can be used to make a trigger decision.
- 5% energy and 1cm spatial resolution at 100MeV
  - High segmentation (3x3x15 cm³ crystals)
- Candidate inorganic scintillator materials are Cerium-doped Lutetium Yttrium Orthosilicate (LYSO) or Cerium-doped Gd<sub>2</sub>SiO<sub>5</sub> (GSO).
- Favoured read out technology is multi-pixel photon counters (MPPC).
  - high gains, fast response times and can operate in magnetic fields.
- R&D by Osaka group. Further beam tests planned for November.





100 MeV electron beam tests at Tohoku University



#### **Other Detectors**

- Cosmic ray veto counters.
  - Needs to cover a large area.
  - Efficiency 99.99%.
- Muon intensity monitor.
  - X-rays from stopped muons.
- Calibration system for electron momentum.
  - Use pions?
  - Electron linac?
- Late-arriving particle tagger in muon beamline.
  - Only active after main beam pulse.
  - Momentum? PID?
  - Silicon pixels or diamond pixels?
  - Design being done in the UK.



# **Summary and Future Plans**

- COMET is an exciting project to work on!
  - Promises factor 10,000 improvement on current best limit.
- Accelerator is intimately linked to the detector systems.
  - Challenges for the design and simulation of the experiment.
- To achieve sensitivity requires the development of accelerator and detector technology
  - Intense, cleanly pulsed, proton beams.
  - Superconducting solenoid technology.
  - Transport channels for large emittance beams.
  - Tracker technology, cost-effective calorimeter technology, late-arriving particle tagger.
- COMET has Stage-1 approval from J-PARC. Technical Design Report planned to be submitted by end of 2010.